

SAC3306



GaAs MMIC 6-BIT DIGITAL PHASE SHIFTER
5~6GHz

Rev 2.1

Features

- Frequency: 5~6GHz
- RMS of Phase Accuracy: 1°
- Low Insertion Loss: 5.5dB
- Positive Voltage Control
- Die Size: 3.1mm×1.25mm×0.1mm

Typical Applications

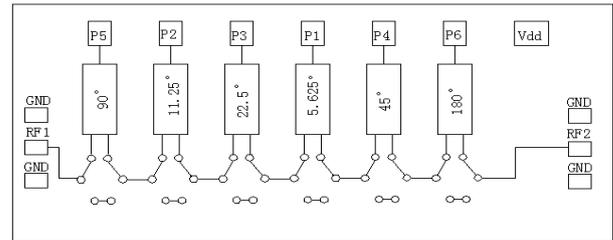
- EW
- Military Radar and Weather Radar
- SATCOM
- Beamforming Modules
- Phase Cancellation

General Description

SAC3306 is a 6-bit digital phase shifter which works from 5 to 6GHz, providing 360 degrees of phase coverage with a LSB of 5.625 degrees.

SAC3306 features very low RMS phase error of 1 degrees and extremely low insertion loss variation of ±0.5dB across all phase states. This high accuracy phase shifter is controlled with positive control voltage of 0/+5V.

Functional Diagram



Electrical Performance (T_A=+25°C, V_D=-5V, Control Voltage=0/+5V, Z₀=50Ω)

Parameter	Min.	Typ.	Max.	Units
Frequency	5~6			GHz
Input VSWR	—	1.4	—	:1
Output VSWR	—	1.4	—	:1
Insertion Loss	—	-5.5	—	dB
IL Variation	-0.5	—	0.5	dB
Phase Accuracy	-1.5	—	3	°
RMS of Phase Accuracy	—	1	—	°

Truth Table (0: 0V, 1: +5V)

Phase	P1	P2	P3	P4	P5	P6
REF	0	0	0	0	0	0
-5.625°	1	0	0	0	0	0
-11.25°	0	1	0	0	0	0
-22.5°	0	0	1	0	0	0
-45°	0	0	0	1	0	0
-90°	0	0	0	0	1	0
-180°	0	0	0	0	0	1
-354.375°	1	1	1	1	1	1

SuperApex, LLC

1580 S. Milwaukee Ave. Suite 405, Libertyville, IL 60048, USA
Tel: 1-847-505-8319, 1-847-573-9866
E-mail: sales@superapexco.com
Website: www.superapexco.com

Absolute Maximum Ratings

Maximum Input Power	+23dBm	Operating Temperature	-55°C~+85°C
Maximum Input Voltage	-8V	Storage Temperature	-65°C~+150°C

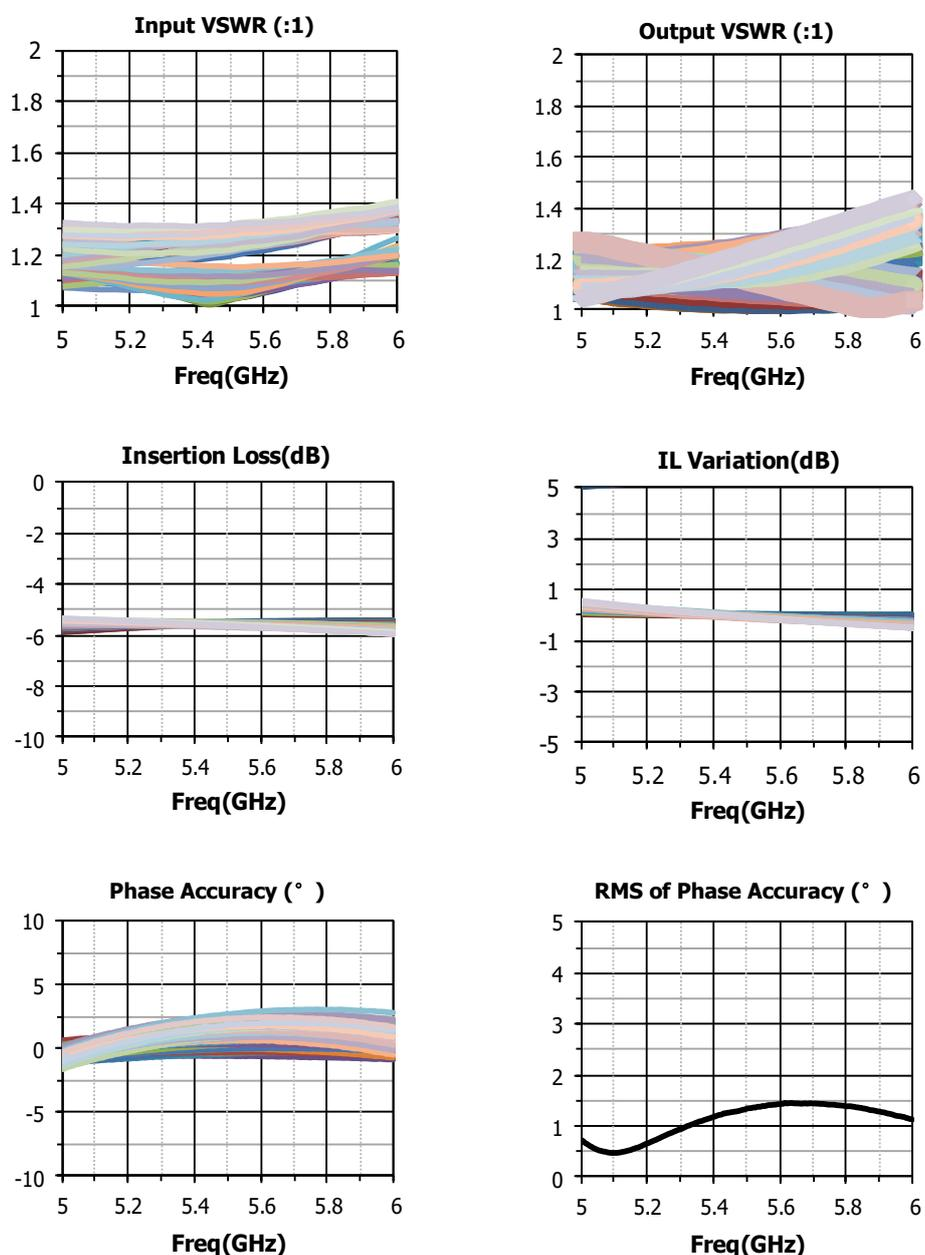
Control Voltage

State	Bias
Low	0~0.2V
High	4.5~5.5V

Power Supply

V _D	I _D
-5V	8mA

Typical Performance Curve

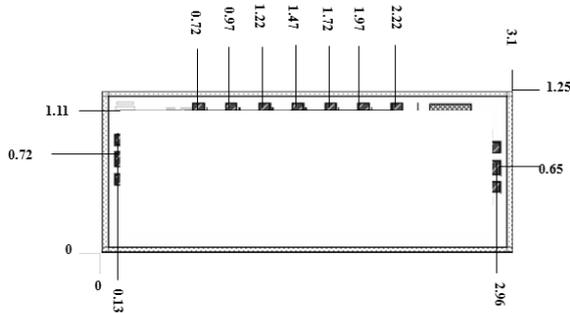


SAC3306

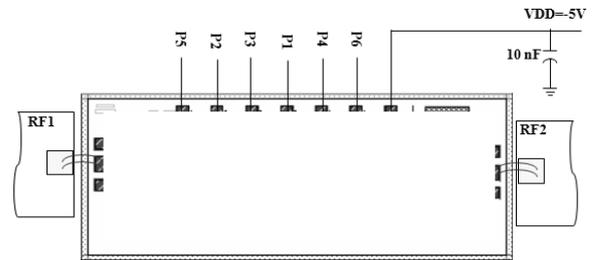
GaAs MMIC 6-BIT DIGITAL PHASE SHIFTER
5~6GHz

Rev 2.1

Die Outline
(All dimensions in mm)



Assembly Diagram



Attention:

GaAs MMIC devices are susceptible to damage from electrostatic discharge. Proper precautions should be observed during handling, assembly and test.